



INTRODUCTION TO OPEN-END BELTS

Megadyne started manufacturing moulded transmission belts in 1957 and extruding open ended belts in 1975. Megalinear open length belts are manufactured in thermoplastic polyurethane, that gives superior wear and abrasion resistance. Various types of steel cord, offer good running characteristics, even under high tractive loads. Advanced production processes, allow the ability to engineer bespoke technical design solutions to meet market demands. By selecting from a range of components and materials, Megalinear belts can be manufactured to perform in even the most demanding applications. **MEGALINEAR** open-end belts are particularly suited where the most precise accuracy of position, low noise and long maintenance free cycles are the key requirements.

Megadyne has expanded the Megalinear range to include:

- MEGALINEAR QST
- MEGALINEAR GW
- MEGALINEAR FC FCM XMD
- MEGALINEAR MEGAC4T™

Uniquely designed to reduce the noise levels, generated during high speed operations, **MEGALINEAR QST** is completely self-tracking without the need for flanged pulleys. The nylon faced helical offset teeth design, provides a high torque capacity.

For heavier applications, Megadyne have introduced the **MEGALINEAR GW**, a high performance thermoplastic polyurethane belt. Superior load capacities can be achieved due to the high shear strength of the tooth design, coupled with high tension, steel zinc coated cords, MEGALINEAR GW guarantees a greater transmittable power under continuous high loads.


MEGALINEAR FC is a new range of belts of the MEGALINEAR family. Specifically introduced for the food processing industry, MEGALINEAR FC is manufactured with Food Contact approved materials, according to European regulations EU 1935/2004, EU 10/2011 and EU 174/2015. It's manufactured in T5/T10 pitches without nose gap between the teeth and available with a variety of backing profiles, for all kinds of conveying and processing applications. These advanced FDA synchronous belts have excellent resistance to chemicals and corrosion, certified for wet and dry food contact. The homogenous belt design ensures a significantly greater service life, with a high level of hygienic integrity.

On request and with minimum quantity, it's possible to produce **MEGALINEAR FCM**, made in sky blue colour (RAL 5012) and certified for direct contact with dry and wet food.

Both MEGALINEAR FC AND FCM can be made with a special Metal and X-Ray detectable compound. **MEGALINEAR XMD** decreases the risk of contamination from belt fragments protecting Consumer Safety.







INTRODUCTION TO OPEN-END BELTS



MEGAG47

Megalinear Adaptable Cleats For

Transport - is the most versatile belt ever!

Its design with quick and easy interchangeable profiles means you can use the same belt for a wide variety of applications, transporting goods of different shapes on a single transport system with a minimum of downtime!

Thanks to their features, Megalinear belts can be successfully used in a wide range of applications such as:

- automatic sliding doors and garage opening system
- elevators
- · automated handling devices
- linear drivers
- positioning system
- conveyors
- wood industry
- · textile machine
- serigraphic industry
- · glass industry
- stone and marble industry
- packaging industry
- robot systems
- tobacco industry
- · paper and carton industry
- · chemist and pharmaceutical industry
- Food industry

Megadyne has developed a very wide range of solutions with numerous tooth designs, tensile members and compound, suitable for all applications.

STANDARD RANGE

MXL • XL • L • H • XH

T2,5 • T5* • TT5 • T10* • T20

AT3 • AT5 • AT10 • MEGAC4T™ AT10 • AT20

MTD3 • MTD5 • MTD8 • MTD14

RPP5 • RPP8 • RPP14 • RPP14XHP

STD5 • STD8

HG • TG5 • TG10K6 • TG10K13 • TG20 • ATG5 • ATG10 • ATG20

QST5 • QST8 • QST14

GW14 • GW20

P1 • P2 • P3 • P4


^{*} Available in Food Contact (FC) / X-Ray and Metal detectable (XMD) versions.

CLASSIFICATIONS

CLASSIFICATIONS

Megalinear Timing Belts are manufactured in thermoplastic polyurethane, with single parallel steel cords. This type of belts, developed by our Research & Development, offers good running characteristics and high traction loads. They are especially suited for power transmission and conveying with high loads and speeds. The addition of a nylon coating on the teeth during production enhances the running properties for specific applications and reduces the noise due to a lower frictional coefficient. An extra thickness of special coating is also possible on the back of the belt offering extra protection against aggressive or heavy products.

- 1. The body of the belts is white thermoplastic polyurethane 92 ShA, characterized by high levels of wear resistance even in the presence of shock and surge loading.
- 2. High strength S and Z parallel zinked steel tension members allow high breaking load and extremely low elongation. The combination of these high grade materials improves belt performances which can be summarised as follows:
 - exceptional resistance to abrasion and tooth shear
 - · low coefficient of friction
 - · high flexibility
 - ozone and temperature resistance (-25 °C / +80 °C)
 - oil, grease and gasoline resistance



MECHANICAL AND CHEMICAL CHARACTERISTICS

- Constant dimensions
- Noiseless
- Free maintenance
- High flexibility
- High resistance steel traction cords, with little stretching and top flexibility
- Linear speeds up to 20 m/s

- Low pretension
- Constant length
- High abrasion resistance
- Ageing, Hydrolysis, Ozone resistant
- Working temperature -25 °C / +80 °C
- High resistance to Oils, Greases and Gasoline
- Fairly Acid-proof and Alkali-proof

BODY

Megalinear belts are manufactured with white thermoplastic Polyurethane 92 ShA as standard.

Special compounds (different hardnesses, special properties) are available on request. Special compound and cords have to be tested and homologated on the application. Megadyne is not responsible for wrong functioning of special products. Here under some PU characteristics:

Water No problem in normal or sea clean water, at room temperature.

Over 60 °C there is a fast decrement of breaking strength.

Acids In acid diluted proportions, at room temperature, this PU is moderately attacked.

In high concentration acid solutions, this PU has a very short lifespan.

Over 50 °C, acids are always dangerous for Thermoplastic PU.

Alkalis In alkalis diluted proportions, at room temperature, this PU is moderately attacked.

In high concentration alkaline solutions, this PU has a very short lifespan.

Over 50 °C, alkalis are always dangerous for Thermoplastic PU.

Solvents Thermoplastic PU is insoluble in the greater part of solvents.

Only the very polar solvents (same as tetrahydrofuran, dimethylformamide, n-methylpyrrolidone)

can dissolve or tight damage PU.

The Esters or the Ketons (same as ethyl acetate or methylethylketene) can usually produce a

bulge, decreasing mechanical characteristics.

The Hydrocarbons aromatic and the Hydrocarbons aliphatic produce very high bulge.

All the effects increase by increasing temperature.

Oils PU has a high resistance to mineral pure oils (lubrificants, engine oils, combustible oils).

Usually, high performance syntetic oils, due to special additives contained, can be incompatible

with Thermoplastic PU, especially at high temperature.



CLASSIFICATIONS

Greases PU has a high resistance to mineral pure greases (lubrificants greases).

Usually, high performance syntetic greases, due to special additives contained, can be

incompatible with Thermoplastic PU, especially at high temperature.

Fuels Good resistance to petrols without Alcohols.

In presence of Alcohols, Thermoplastic PU can suffer deterioration.

Fuels including Aromatiche stuffs can produce reversible bulges.

Microorganisms In presence of grime, containing humidity, Microorganisms can develop.

In case that Microbic attack can produce danger, you have to use a special kind of PU.

Weather agents Good resistance to atmospheric agents. White colour can change to light yellow under long UV

exposure. In any case this hasn't influence on mechanical resistance.

CORDS

Standard cord Kevlar

Megalinear is manufactured with S and Z parallel zinked steel cords as standard.

Kevlar tension cords are suggested for:

Non magnetic, for use in drives with metal detectors

Widely used in the food industry

• Applications in damp evoironement must be avoided

Kevlar cord belts have a lower dimentional stabiliy compared to stell cord belts. Length and

tollerance may change.

HP High Performance cords have 25% more strength capacity than standard cords. They are

recommended for high repeatability applications.

HF High Flexibility cords can accept smaller pulley and idler diameters than standard cords. They

are suitable for multi-shaft drives with severe reverse bending.

HPF High Performance and Flexibility cords have 25% more strength capacity like the HP cords,

but they are more flexible than the HP cords. They are suggested for high performance and

multi-shaft drives.

Stainless steel Stainless steel cords have 25% less strength capacity than standard cords.

They are recommended for water applications.

COATING

Megalinear can be manufactured with special coating on the teeth or on the back. Please check on page 120 and 121.

IDENTIFICATION CODE

Using the information in the table below, it is possible to identify the correct belt for every application.

The code is composed of letters and numbers as the following example::

1		2		3		4		5		6
J	+	50	+	AT	+	10	+	10000	+	SPECIAL MANUFACTURES

1) **J** joined belt.

ML Megalinear belt open-end.

2) **50** this number indicates the width of requested belt. The value is in mm for a belt with a pitch in mm, and in inches for a belt with a pitch in inches.

3) **AT** this code composed by letters indicates the selection of profile.

4) **10** this number indicates the standard pitch of the belt. It is expressed in mm.

5) **10000** the last number indicates the length of the belt always in mm regardless of pitch.

6) **SPECIAL MANUFACTURES:**

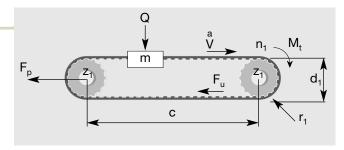
• special cords as Kevlar or HP or HF or HPF or stainless steel

• special compound as different hardness 85 ShA or different colours (black - red - yellow - blue)

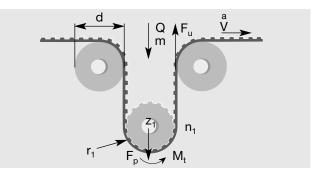
• extra coating NFT or NFB or AVAFC or Tenax or Linatex or Honey comb or PU black cellulose or PU yellow or Neoprene rubber.

TECHNICAL CALCULATION

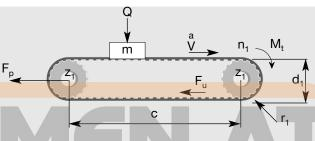
LINEAR MOTION BELT



OMEGA LINEAR MOTION BELT



CONVEYOR BELT



The following pages contain data, formulae and tables that are required to design a new belt drive.

For critical and difficult drives, it is raccomended that you contact our Application Department for advice.

orocket (12)
i I

Max traction load is maximum acceptable traction on cords. Breaking strength is necessary load to break belt cords. Elongation is belt elongation under load.

USEFUL FORMULAE AND CONVERSION FACTORS

$$V = \frac{d_1 \cdot n_1}{19100} \qquad n_1 = \frac{V \cdot 19100}{d_1} \qquad d_1 = \frac{V \cdot 19100}{n_1} \qquad Q = m \cdot g$$

$$P = \frac{M_t \cdot n_1}{9550} \qquad M_t = \frac{9550 \cdot P}{n_1} \qquad M_t = \frac{F_u \cdot d_1}{2000}$$

TECHNICAL CALCULATION

CHOICE OF BELT PITCH AND SPROCKETS

For optimum belt pitch see tables on page 10.

For optimum choice of sprocket size, it is desiderable to have as near to 12 teeth in mesh as possible.

For horizontal & conveying drives $F_{\mu} = (m \cdot a) + (m \cdot g \cdot \mu)$ Knowing mass. (Note: values of μ can be found in table 1 on page 11). $\begin{aligned} F_u &= (m \cdot a) + (m \cdot g) \\ F_u &= 2000 \ M_t / d_1 \\ F_u &= 19.1 \cdot 10^6 \cdot P / (d_1 \cdot n_1) \end{aligned}$ → For vertical drives Knowing drive torque Knowing drive power

BELT WIDTH AND PROFILE ESTIMATION

The belt width b should be calculated using the following formula

 $b = (F_u \cdot c_s \cdot 10) / (F_{p \text{ spec}} \cdot Z_m)$ = safety factor from page 11 table 4 $Z_{m}^{"}$ = $[0.5 - \frac{4 \cdot p}{79 \cdot c} (Z_{L} - Z_{s})] \cdot Z_{s}$ = (if calculated $Z_m > = 12$ for an open-end application use $Z_m = 12$) = (if calculated $Z_m > = 6$ for a joined application use $Z_m = 6$) $F_{p \text{ spec}}$ = transmittable force per tooth per unit width (see table on belt data pages)

PRE-TENSIONING

F_p = 2 • F_u for linear and omega linear movement applications F_p = F_u for conveyor applications The suggested installation tension:

CORD CHECK

The maximum allowable tensile load of the belt pitch/width combination selected (see tables on belt data pages):

max traction load of choosen belt $> \frac{F_p}{2} + (F_u \cdot C_s)$

SPROCKET AND IDLER DIAMETER CHECK

Ensure that all selected pulley and idler diameters are equal to or greater than the minimum values specified in corresponding belt data page.

ELONGATION

When the belt is operating there will be an elongation proportional to max traction load:

 $\Delta I/_{00} = (F_{\mu} \cdot 4) / \text{max traction load}$

LINEAR MOTION CALCULATION EXAMPLE (OPEN-END BELT)

MACHINE DATA

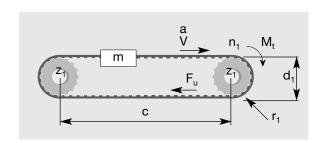
 $C = 2.000 \, \text{mm}$

 $d_1 = 76 \text{ mm}$

 $n_1 = 300 RPM$

P = 1.8 KW

low fluctuating load



CHOICE OF BELT PITCH AND SPROCKETS

According to the belt pitch selection table n.1 on page 10 considering the values of P and n₁, we select RPP8 belt. Then we consider the pulley diameter nearest to the requested value and the corresponding n. of teeth (see technical information on page 65).

Therefore $Z_1 = 30$ teeth (with a pitch diameter of 76,4 mm).

CALCULATION OF THE EFFECTIVE TENSION

Since the drive power is known, F_{.,} can be calculated

$$F_{u} = \frac{19,1 \cdot 10^{6} \cdot P}{d_{1} \cdot n_{1}} = \frac{19,1 \cdot 10^{6} \cdot 1,8}{76,4 \cdot 300} = 1500 \text{ N}$$

DETERMINATION OF THE BELT WIDTH

$$b = \frac{F_u \cdot C_s \cdot 10}{F_{p \text{ spec}} \cdot Z_m}$$

F_u = from before (1500 14), C_s = from page 11 table 4, for low fluctuating load $O_s = 1, T$ = given that driver pulley has 30 teeth and n. of teeth in mesh

$$b = \frac{1500 \cdot 1,4 \cdot 10}{62 \cdot 12} = 28,2 \text{ mm}$$

= 62N / cm (refer page 64 at 300 RPM)

Since the next closest width is 30 mm: 30 RPP8 is choosen.

PRE-TENSIONING

$$F_p = 2 \cdot F_u$$
 $F_p = 3000 \text{ N}$

CORD CHECK

From page 64, RPP8 pitch 30 mm wide: max traction load 4750 N

max traction load >
$$\frac{F_p}{2} + (F_u \cdot C_s)$$
 $\frac{F_p}{2} + (F_u \cdot C_s) = 1500 + 1500 \cdot 1,4$

$$\frac{F_p}{2} + (F_u \cdot C_s) = 1500 + 1500 \cdot 1,4$$

4750 N > 3600 N selected belt is acceptable.

SPROCKET AND IDLER DIAMETER CHECK

Ensure that all selected pulley and idler diameters are greater than or equal the minimum values specified on page 65.

ELONGATION

$$\Delta I'_{00} = \frac{F_u \cdot 4}{\text{max traction load}} = \frac{1500 \cdot 4}{4750} = 1,26 \text{ mm/m}$$

In the dynamic situations you will have an elongation of 1,26 mm per meter of operating belt.

CONVEYOR BELT CALCULATION EXAMPLE (JOINED BELT)

MACHINE DATA

C = 5.000 mm

 $d_1 = 100 \text{ mm}$

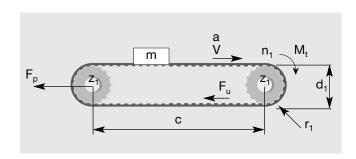
V = 0.5 m/s

 $a = 0.5 \text{ m/s}^2$

Guide in nylon

Q = 4500 N

low fluctuating load



CALCULATION OF THE EFFECTIVE TENSION

Since the mass is known, F_{\parallel} can be calculated $F_{\parallel} = (m \cdot a) + (m \cdot g \cdot \mu)$

$$F_u = (m \cdot a) + (m \cdot g \cdot \mu)$$

value of μ according to table 3 on

page
$$11 = 0.35$$

$$F_u = (460 \cdot 0.5) + (460 \cdot 9.81 \cdot 0.35) = 1810 \text{ N}$$

$$m = Q/g = 4500 / 9,81 = 460 kg$$

CHOICE OF BELT PITCH AND SPROCKETS

According to the belt selection table n. 2 on page 10, considering the values of F (for joined belts enter double of calculated F_u in table 2), we select T 10. Then we consider the pulley diameter nearest to the requested value and the corresponding n. of teeth (see technical information page 35). Therefore $Z_1 = 32$ teeth (with a pitch diameter of 101,86 mm).

DETERMINATION OF THE BELT WIDTH

$$b = \frac{F_u \cdot C_s \cdot 10}{F_{0.5000} \cdot Z_m}$$

= from before (1810 N)

= from page 11 table 4, for low fluctuating load $C_s = 1.4$

Z_m = given that driver pulley has 32 teeth and n. of teeth in mesh

= 16 but max Z_m for joined belt is 6, hence, $Z_m = 6$

$$b = \frac{1810 \cdot 1, 4 \cdot 10}{45 \cdot 6} = 93,85 \text{ mm} \quad \begin{array}{l} n_1 \\ F_{p,spec} = 45 \text{ N / cm (refer page 34, at 100 RPM)} \end{array}$$

Since the next closest width is 100 mm: 100 T10 is choosen.

PRE-TENSIONING

$$F_p = F_u$$
 so $F_p = 1810 \text{ N}$

CORD CHECK

From page 34, T10 pitch 100 mm wide joined: max traction load 5415 N

max traction load
$$> F_D + (F_U \cdot C_S)$$

$$Fp + (F_{...} \cdot C_{..}) = 1810 + (1810 \cdot 1,4)$$

5415 N > 4344 N selected belt is acceptable.

SPROCKET AND IDLER DIAMETER CHECK

Checking technical data on page 35 for pulley and idlers, it can be seen that the drive has acceptable pulley diameters.

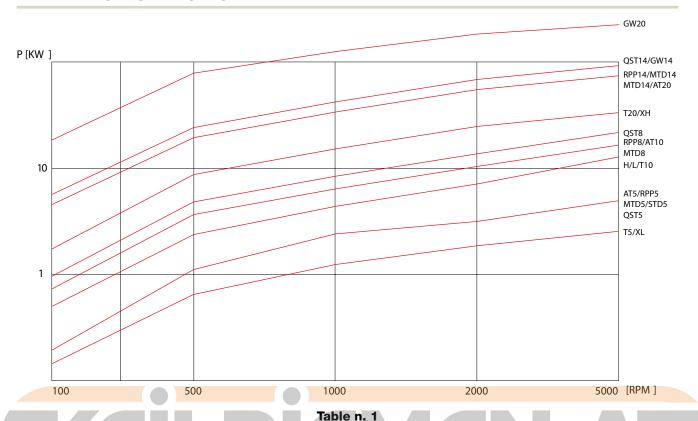
ELONGATION

$$\Delta I'_{00} = \frac{F_u \cdot 4}{\text{max traction load}} = \frac{1810 \cdot 4}{5415} = 1,33 \text{ mm/m}$$

In the dynamic situations you will have an elongation of 1,33 mm per meter of operating belt.

CALCULATION PARAMETERS

BELT PITCH SELECTION



BELT WIDTH SELECTION

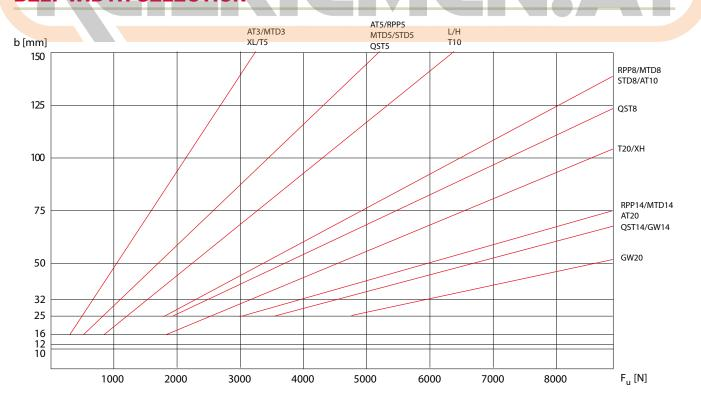


Table n. 2

Average values valid for standard steel cord. After belt selection, please check belt resistance on belt data page.

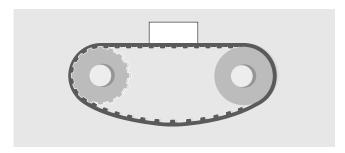
CALCULATION PARAMETERS

Table n. 3 - Friction coefficient		
Sliding friction on dry surface		
Polyurethane / smooth steel	$\mu = 0.5$	
Polyurethane / rough steel	$\mu = 0.7$	
Polyurethane / abrasive steel	$\mu = 0.9$	
Polyurethane NFT / smooth steel	$\mu = 0,25$	
Polyurethane NFT / rough steel	$\mu = 0.35$	
Polyurethane NFT / abrasive steel	$\mu = 0.6$	
Polyurethane / nylon	$\mu = 0.35$	
Polyurethane NFT / nylon	$\mu = 0,15$	
Polyurethane / aluminium	$\mu = 0.8$	
Polyurethane NFT / aluminium	$\mu = 0.45$	
Rolling friction on dry surface		
Bearing	$\mu = 0.015$	
Roller / PU Belt	$\mu = 0.03 /$	0,06
Bush	$\mu = 0,15$	
Table n. 4 - Safety factor		
The choice of the Safety factor's, depends on the operat	ing condition	ons.
The following table shows the value to be used:		
Steady Load		1
Shock Load	Low	1,4
	Average	1,7
	High	2
Elevators, hoists		1,8
Line shafts		1,6
Line shafts Paper machines:		1,6
	<u> </u>	1,6
Paper machines: agitators, calenders, driers, winding frames, willows, Jordan machines, pumps, slicers, grinders	3	
Paper machines: agitators, calenders, driers, winding frames, willows, Jordan machines, pumps, slicers, grinders Machines for pottery and earthenware:		1,6 1,8
Paper machines: agitators, calenders, driers, winding frames, willows, Jordan machines, pumps, slicers, grinders Machines for pottery and earthenware: cutters, granulators,		1,6 1,8
Paper machines: agitators, calenders, driers, winding frames, willows, Jordan machines, pumps, slicers, grinders Machines for pottery and earthenware: cutters, granulators, pulping machines		1,6 1,8 1,7 2,0
Paper machines: agitators, calenders, driers, winding frames, willows, Jordan machines, pumps, slicers, grinders Machines for pottery and earthenware: cutters, granulators,		1,6 1,8 1,7 2,0 1,6
Paper machines: agitators, calenders, driers, winding frames, willows, Jordan machines, pumps, slicers, grinders Machines for pottery and earthenware: cutters, granulators, pulping machines Laundry machines: general extractors, washers		1,6 1,8 1,7 2,0 1,6 1,8
Paper machines: agitators, calenders, driers, winding frames, willows, Jordan machines, pumps, slicers, grinders Machines for pottery and earthenware: cutters, granulators, pulping machines Laundry machines: general extractors, washers Machines for rubber processing		1,6 1,8 1,7 2,0 1,6
Paper machines: agitators, calenders, driers, winding frames, willows, Jordan machines, pumps, slicers, grinders Machines for pottery and earthenware: cutters, granulators, pulping machines Laundry machines: general extractors, washers Machines for rubber processing Woodworking machines:		1,6 1,8 1,7 2,0 1,6 1,8 1,8
Paper machines: agitators, calenders, driers, winding frames, willows, Jordan machines, pumps, slicers, grinders Machines for pottery and earthenware: cutters, granulators, pulping machines Laundry machines: general extractors, washers Machines for rubber processing Woodworking machines: lathes, band saws, cutters,		1,6 1,8 1,7 2,0 1,6 1,8 1,8
Paper machines: agitators, calenders, driers, winding frames, willows, Jordan machines, pumps, slicers, grinders Machines for pottery and earthenware: cutters, granulators, pulping machines Laundry machines: general extractors, washers Machines for rubber processing Woodworking machines: lathes, band saws, cutters, circular saws, planers, jointer		1,6 1,8 1,7 2,0 1,6 1,8 1,8
Paper machines: agitators, calenders, driers, winding frames, willows, Jordan machines, pumps, slicers, grinders Machines for pottery and earthenware: cutters, granulators, pulping machines Laundry machines: general extractors, washers Machines for rubber processing Woodworking machines: lathes, band saws, cutters, circular saws, planers, jointer Printing machinery:		1,6 1,8 1,7 2,0 1,6 1,8 1,8 1,7
Paper machines: agitators, calenders, driers, winding frames, willows, Jordan machines, pumps, slicers, grinders Machines for pottery and earthenware: cutters, granulators, pulping machines Laundry machines: general extractors, washers Machines for rubber processing Woodworking machines: lathes, band saws, cutters, circular saws, planers, jointer Printing machinery: rotary, newspaper, linotype, cutters, folders, magazine		1,6 1,8 1,7 2,0 1,6 1,8 1,8
Paper machines: agitators, calenders, driers, winding frames, willows, Jordan machines, pumps, slicers, grinders Machines for pottery and earthenware: cutters, granulators, pulping machines Laundry machines: general extractors, washers Machines for rubber processing Woodworking machines: lathes, band saws, cutters, circular saws, planers, jointer Printing machinery: rotary, newspaper, linotype, cutters, folders, magazine Textile machines:		1,6 1,8 1,7 2,0 1,6 1,8 1,8 1,7 1,7
Paper machines: agitators, calenders, driers, winding frames, willows, Jordan machines, pumps, slicers, grinders Machines for pottery and earthenware: cutters, granulators, pulping machines Laundry machines: general extractors, washers Machines for rubber processing Woodworking machines: lathes, band saws, cutters, circular saws, planers, jointer Printing machinery: rotary, newspaper, linotype, cutters, folders, magazine Textile machines: warping machines, winders,		1,6 1,8 1,7 2,0 1,6 1,8 1,8 1,7 1,7
Paper machines: agitators, calenders, driers, winding frames, willows, Jordan machines, pumps, slicers, grinders Machines for pottery and earthenware: cutters, granulators, pulping machines Laundry machines: general extractors, washers Machines for rubber processing Woodworking machines: lathes, band saws, cutters, circular saws, planers, jointer Printing machinery: rotary, newspaper, linotype, cutters, folders, magazine Textile machines: warping machines, winders, spinners, twisting frames, looms		1,6 1,8 1,7 2,0 1,6 1,8 1,8 1,7 1,7
Paper machines: agitators, calenders, driers, winding frames, willows, Jordan machines, pumps, slicers, grinders Machines for pottery and earthenware: cutters, granulators, pulping machines Laundry machines: general extractors, washers Machines for rubber processing Woodworking machines: lathes, band saws, cutters, circular saws, planers, jointer Printing machinery: rotary, newspaper, linotype, cutters, folders, magazine Textile machines: warping machines, winders, spinners, twisting frames, looms Machines tools: drilling machines, lathes,		1,6 1,8 1,7 2,0 1,6 1,8 1,8 1,7 1,7 1,6
agitators, calenders, driers, winding frames, willows, Jordan machines, pumps, slicers, grinders Machines for pottery and earthenware: cutters, granulators, pulping machines Laundry machines: general extractors, washers Machines for rubber processing Woodworking machines: lathes, band saws, cutters, circular saws, planers, jointer Printing machinery: rotary, newspaper, linotype, cutters, folders, magazine Textile machines: warping machines, winders, spinners, twisting frames, looms Machines tools: drilling machines, lathes, tread cutting machines, gears cutters, boring machines		1,6 1,8 1,7 2,0 1,6 1,8 1,8 1,7 1,7 1,6
Paper machines: agitators, calenders, driers, winding frames, willows, Jordan machines, pumps, slicers, grinders Machines for pottery and earthenware: cutters, granulators, pulping machines Laundry machines: general extractors, washers Machines for rubber processing Woodworking machines: lathes, band saws, cutters, circular saws, planers, jointer Printing machinery: rotary, newspaper, linotype, cutters, folders, magazine Textile machines: warping machines, winders, spinners, twisting frames, looms Machines tools: drilling machines, lathes, tread cutting machines, gears cutters, boring machines millers, planers,		1,6 1,8 1,7 2,0 1,6 1,8 1,8 1,7 1,7 1,6 1,7
Paper machines: agitators, calenders, driers, winding frames, willows, Jordan machines, pumps, slicers, grinders Machines for pottery and earthenware: cutters, granulators, pulping machines Laundry machines: general extractors, washers Machines for rubber processing Woodworking machines: lathes, band saws, cutters, circular saws, planers, jointer Printing machinery: rotary, newspaper, linotype, cutters, folders, magazine Textile machines: warping machines, winders, spinners, twisting frames, looms Machines tools: drilling machines, lathes, tread cutting machines, gears cutters, boring machines millers, planers, grinding machines		1,6 1,8 1,7 2,0 1,6 1,8 1,8 1,7 1,7 1,6
agitators, calenders, driers, winding frames, willows, Jordan machines, pumps, slicers, grinders Machines for pottery and earthenware: cutters, granulators, pulping machines Laundry machines: general extractors, washers Machines for rubber processing Woodworking machines: lathes, band saws, cutters, circular saws, planers, jointer Printing machinery: rotary, newspaper, linotype, cutters, folders, magazine Textile machines: warping machines, winders, spinners, twisting frames, looms Machines tools: drilling machines, lathes, tread cutting machines, gears cutters, boring machines millers, planers, grinding machines Conveyors:		1,6 1,8 1,7 2,0 1,6 1,8 1,8 1,7 1,7 1,6 1,7 1,7
agitators, calenders, driers, winding frames, willows, Jordan machines, pumps, slicers, grinders Machines for pottery and earthenware: cutters, granulators, pulping machines Laundry machines: general extractors, washers Machines for rubber processing Woodworking machines: lathes, band saws, cutters, circular saws, planers, jointer Printing machinery: rotary, newspaper, linotype, cutters, folders, magazine Textile machines: warping machines, winders, spinners, twisting frames, looms Machines tools: drilling machines, lathes, tread cutting machines, gears cutters, boring machines millers, planers, grinding machines Conveyors: hoists, light package		1,6 1,8 1,7 2,0 1,6 1,8 1,8 1,7 1,7 1,6 1,7 1,8 1,6 1,7 1,7
agitators, calenders, driers, winding frames, willows, Jordan machines, pumps, slicers, grinders Machines for pottery and earthenware: cutters, granulators, pulping machines Laundry machines: general extractors, washers Machines for rubber processing Woodworking machines: lathes, band saws, cutters, circular saws, planers, jointer Printing machinery: rotary, newspaper, linotype, cutters, folders, magazine Textile machines: warping machines, winders, spinners, twisting frames, looms Machines tools: drilling machines, lathes, tread cutting machines, gears cutters, boring machines millers, planers, grinding machines Conveyors: hoists, light package oven screw fleight		1,6 1,8 1,7 2,0 1,6 1,8 1,8 1,7 1,7 1,6 1,7 1,6 1,7 1,8 1,8
agitators, calenders, driers, winding frames, willows, Jordan machines, pumps, slicers, grinders Machines for pottery and earthenware: cutters, granulators, pulping machines Laundry machines: general extractors, washers Machines for rubber processing Woodworking machines: lathes, band saws, cutters, circular saws, planers, jointer Printing machinery: rotary, newspaper, linotype, cutters, folders, magazine Textile machines: warping machines, winders, spinners, twisting frames, looms Machines tools: drilling machines, lathes, tread cutting machines, gears cutters, boring machines millers, planers, grinding machines Conveyors: hoists, light package		1,6 1,8 1,7 2,0 1,6 1,8 1,8 1,7 1,7 1,6 1,7 1,6 1,7 1,8 1,8 1,8 1,8
agitators, calenders, driers, winding frames, willows, Jordan machines, pumps, slicers, grinders Machines for pottery and earthenware: cutters, granulators, pulping machines Laundry machines: general extractors, washers Machines for rubber processing Woodworking machines: lathes, band saws, cutters, circular saws, planers, jointer Printing machinery: rotary, newspaper, linotype, cutters, folders, magazine Textile machines: warping machines, winders, spinners, twisting frames, looms Machines tools: drilling machines, lathes, tread cutting machines, gears cutters, boring machines millers, planers, grinding machines Conveyors: hoists, light package oven screw fleight		1,6 1,8 1,7 2,0 1,6 1,8 1,8 1,7 1,7 1,6 1,7 1,6 1,7 1,8 1,8

BELT INSTALLATION

A major difficulty installing transmission belt is to achieve correct belt tension. Lifetime of support bearings and transmission belts and therefore reliability of the complete system largely depends on an optimally adjusted belt tension. Pretension is the force needed to put tension into the system to avoid the belt jumping on the pulleys as in the example below:

Not correct belt installation

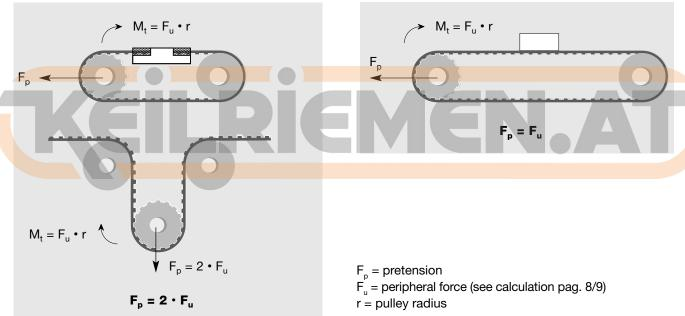


For a correct system installation, all applications with Megalinear belt can be summarised according following two sketches:

1) Linear and omega linear motion belt



2) Conveyor belt



PROCEDURE TO MEASURE

The procedure to measure the tension of the belt is to use a Belt Tension Gauging Equipement. This device consists of a small sensing head which is held across the belt to be measured. The belt is then tapped to induce the belt to vibrate at its natural frequency. The vibrations are detected and the frequency of vibration is then displayed on the measuring unit. The relation between belt static tension (T_c) and frequency of vibration (f) may be calculated using the following formula:



$$f = \frac{1}{2t} \cdot \sqrt{\frac{T_s}{m}}$$
 or $T_s = 4 \cdot m \cdot t^2 \cdot f^2$

Where:

 T_s = static tension (N) f = Frequency of vibration in Hertz (Hz)

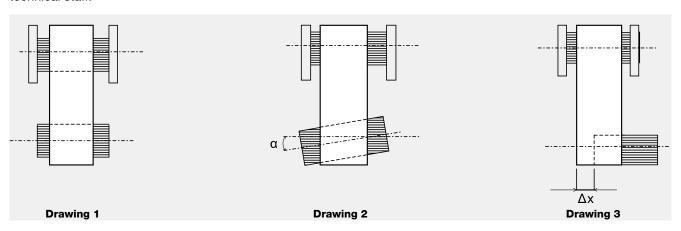
m = Belt mass per unit length (kg/m) t = Free belt span length in meters (m)

BELT INSTALLATION

For a correct system functioning and to increase belt life, it is necessary a correct pulley installation: pulleys has to be parallel and aligned as shown in drawing 1 (correct configuration).

If pulleys are not parallel as in drawing 2, belt could fall during functioning and this can provoke damages to complete equipment.

To grant a correct belt running, α and Δx must be as smaller as possible. For more information, please contact our technical staff.



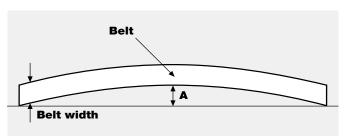
In omega application to grant good mesh between pulley and teeth and to respect belt flexibility avoiding excessive stress on cords, distance d (as drawing 4) has to be:

d = 4 · belt width Suggested angle 120°



Drawing 4

Moreover for a good drive work, it is suggested to check belt straigthness as follows:



Belt width	Testing belt length	Maximum suggested bending (A)
Till to 20 mm	1 m	3 mm
Over 20 mm	2 m	4 mm

MEGALINEAR RPP5 OPEN-END

BELT CHARACTERISTICS

STANDARD WIDTHS (mm)	10	15	25	30	50	75
Weight (gr/m)	40	60	100	120	195	292

Standard compound: white Polyurethane

thermoplastic 92 ShA

Standard back cover: none

Standard tooth cover: nylon fabric (NFT)

Standard cords: S and Z torsion zinked steel

Standard width tolerance: +/- 0,5 mm
Standard thickness: 3,8 +/- 0,2 mm
Standard length tolerance: +/- 0,8 mm/m
HP cord length tolerance: +0/- 0,8 mm/m

Standard roll length: 100 m


Belt options on request with minimum quantity:

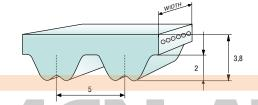
Nylon fabric back Antistatic nylon fabric AVAFC 60/70/85 ShA

APL Cleats

Different back coating materials see page 120

TOOTH PROFILE ACCORDING ISO 13050





KEILRIEMEN.AT

TOOTH RESISTANCE

RPM (1/min)	0	20	40	60	80	100	200	300	400	500	750	1000	1500	2000	3000	4000	5000	8000
F _{p spec} (N/cm)	37	36	36	36	35	35	33	32	30	30	27	26	24	23	21	19	18	15

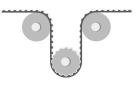
Minimum suggested number of teeth in clamp for linear movement: 7 - HP cords minimum suggested number of teeth in clamp 10

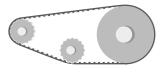
	Belt width (mm)	10	15	25	30	50	75
Steel	Max Traction Load (N)	670	1005	1805	2210	3750	6065
	Breaking Strength (N)	2680	4020	7235	8840	15005	23045
	Elongation at MTL (mm/m)	4	4	4	4	4	4
Kevlar	Max Traction Load (N)	665	995	1795	2190	3720	-
	Breaking Strength (N)	2660	3990	7180	8775	14895	-
	Elongation at MTL (mm/m)	8	8	8	8	8	-
Stainless	Max Traction Load (N)	590	885	1590	-	-	-
	Breaking Strength (N)	2360	3540	6370	-	-	-
	Elongation at MTL (mm/m)	3,8	3,8	3,8	-	-	-
HP	Max Traction Load (N)	840	1365	2415	2940	5040	8065
	Breaking Strength (N)	3360	5460	9660	11760	20160	30660
	Elongation at MTL (mm/m)	4	4	4	4	4	4

MEGALINEAR RPP5 OPEN-END

FLEXION RESISTANCE








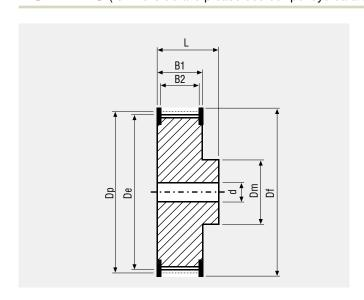
	Z _{min}	Z _{min}	Idler min dia (mm)	Z _{min}	Idler min dia (mm)
Standard steel cords	15	16	60	15	20
Kevlar cords	15	16	60	15	20
Stainless steel cords	18	18	65	18	65
High power cords	20	22	60	20	40

JOINED BELT INFORMATION

- Minimum splice length 900 mm
- Traction and tooth resistances = 50% less than open-end
- Joined belt can be used only in conveyor systems
- Rolls with NFT, NFB, AVAFC and APL can be joined too
- Minimum diameters according above table
- For coated belts, minimum diameters on page 120



PULLEYS (for more details please see our pulleys catalogue)



N° Teeth	Dp	De
15	23,87	22,73
16	25,46	24,32
18	28,65	27,50
20	31,83	30,69
21	33,42	32,28
22	35,01	33,87
24	38,20	37,05
26	41,38	40,24
28	44,56	43,42

N° Teeth	Dp	De
30	47,75	46,60
32	50,93	49,79
36	57,30	56,15
40	63,66	62,52
44	70,03	68,89
48	76,39	75,25
60	95,49	94,35
72	114,59	113,45

MEGALINEAR RPP8 OPEN-END

BELT CHARACTERISTICS

STANDARD WIDTHS (mm)	10	15	20	30	50	85	100
Weight (gr/m)	65	100	130	195	330	560	655

Standard compound: white Polyurethane

thermoplastic 92 ShA

Standard back cover: **none**

Standard tooth cover: nylon fabric (NFT)

Standard cords: S and Z torsion zinked steel

Standard width tolerance: +/- 0,5 mm
Standard thickness: 5,4 +/- 0,3 mm
Standard length tolerance: +/- 0,8 mm/m
HP cord length tolerance: +0/- 0,8 mm/m

Standard roll length: 100 m


Belt options on request with minimum quantity:

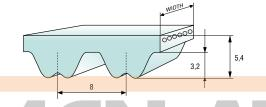
Nylon fabric back Antistatic nylon fabric AVAFC 60/70/85 ShA

APL Fishbone Ribbed Cleats

Different back coating materials see page 120

TOOTH PROFILE ACCORDING ISO 13050





TOOTH RESISTANCE

RPM (1/min)	0	20	40	60	80	100	200	300	400	500	750	1000	1500	2000	3000	4000	5000	8000
F _{p spec} (N/cm)	76	75	74	73	72	71	65	62	60	57	53	50	45	42	38	35	32	25

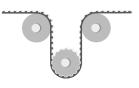
Minimum suggested number of teeth in clamp for linear movement: 7- HP cords minimum suggested number of teeth in clamp 10

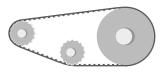
	Belt width (mm)	10	15	20	30	50	85	100
Steel	Max Traction Load (N)	1425	2135	3085	4750	8075	14750	17500
	Breaking Strength (N)	5700	8550	12350	19000	32300	56050	66500
	Elongation at MTL (mm/m)	4	4	4	4	4	4	4
Kevlar	Max Traction Load (N)	1185	1780	2570	3955	6725	12285	14580
	Breaking Strength (N)	4745	7120	10285	15830	26910	46695	55405
	Elongation at MTL (mm/m)	8	8	8	8	8	8	8
HP	Max Traction Load (N)	2160	3460	4755	7785	12975	24125	27770
	Breaking Strength (N)	8650	13840	19030	31140	51900	91690	105530
	Elongation at MTL (mm/m)	4	4	4	4	4	4	4

MEGALINEAR RPP8 OPEN-END

FLEXION RESISTANCE








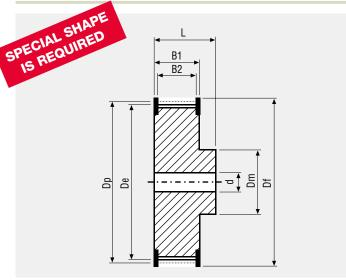
	Z _{min}	Z _{min}	Idler min dia (mm)	Z _{min}	Idler min dia (mm)
Standard steel cords	18	20	100	18	45
Kevlar cords	18	20	100	18	45
High power cords	30	34	180	30	60

JOINED BELT INFORMATION

- Minimum splice length 900 mm
- Traction and tooth resistances = 50% less than open-end
- Joined belt can be used only in conveyor systems
- Rolls with NFT, NFB, AVAFC and APL can be joined too
- Minimum diameters according above table
- For coated belts, minimum diameters on page 120



PULLEYS (HP belts can't work on RPP or MTD standard pulleys, a special profile is required. Please contact Megadyne staff for more information)



N° Teeth	Dp	De	N° Teeth	Dp	De
18	45,86	44,49	44	112,04	110,67
22	56,02	54,65	48	122,23	120,86
24	61,12	59,74	54	137,51	136,14
26	66,21	64,84	64	162,97	161,60
28	71,30	69,93	72	183,35	181,97
30	76,39	75,02	80	203,72	202,35
32	81,49	80,12	90	229,18	227,81
34	86,58	85,21	112	285,20	283,83
36	91,67	90,30	144	366,69	365,32
38	96,77	95,39	168	427,81	426,44
40	101,86	100,49	192	488,92	487,55

MEGALINEAR RPP14 OPEN-END

BELT CHARACTERISTICS

STANDARD WIDTHS (mm)	40	55	85	115	150
Weight (gr/m)	505	610	1080	1465	1958

Standard compound: white Polyurethane

thermoplastic 92 ShA

Standard back cover: none

Standard tooth cover: nylon fabric (NFT)

Standard cords: S and Z torsion zinked steel

Standard width tolerance: +/- 1 mm
Standard thickness: 10 +/- 0,4 mm
Standard length tolerance: +/- 0,8 mm/m

Standard roll length: 100 m

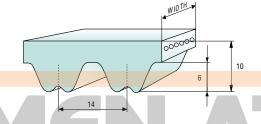
Belt options on request with minimum quantity:

Nylon fabric back Antistatic nylon fabric AVAFC 60/70/85 ShA

APL Fishbone Ribbed Cleats

Different back coating materials see page 120





TOOTH PROFILE ACCORDING ISO 13050

TOOTH RESISTANCE

RPM (1/min)	0	20	40	60	80	100	200	300	400	500	750	1000	1500	2000	3000	4000	5000
F _{p spec} (N/cm)	140	137	135	133	131	128	118	111	105	101	91	84	75	62	52	40	30

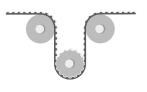
Minimum suggested number of teeth in clamp for linear movement: 8

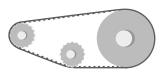
	Belt width (mm)	40	55	85	115	150
Steel	Max Traction Load (N)	15200	22000	35000	51025	67310
	Breaking Strength (N)	60800	83600	133000	178600	235600
	Elongation at MTL (mm/m)	4	4	4	4	4
			erage values			

MEGALINEAR RPP14 OPEN-END

FLEXION RESISTANCE








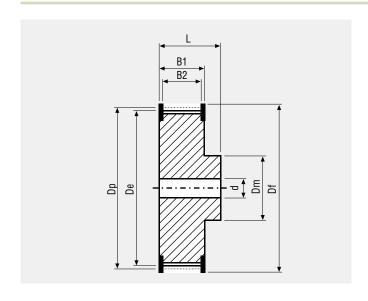
	Z _{min}	Z _{min}	Idler min dia (mm)	Z _{min}	Idler min dia (mm)
Standard steel cords	32	34	250	32	145

JOINED BELT INFORMATION

- Minimum splice length 900 mm
- Traction and tooth resistances = 50% less than open-end
- Joined belt can be used only in conveyor systems
- Rolls with NFT, NFB, AVAFC and APL can be joined too
- Minimum diameters according above table
- For coated belts, minimum diameters on page 120



PULLEYS (for more details please see our pulleys catalogue)



N° Teeth	Dp	De	N° Teeth	Dp
32	142,60	139,81	72	320,86
34	151,52	148,73	80	356,51
36	160,43	157,64	90	401,07
38	169,34	166,55	112	499,11
40	178,25	175,46	144	641,71
44	196,08	193,29	168	748,66
48	213,90	211,11	192	855,61
56	249,55	246,76	216	962,57
64	285,20	282,41		

De 318,07

353,72 398,28 496,32 638,92 745,87 852,82 959,78

MEGALINEAR RPP14XHP OPEN-END

BELT CHARACTERISTICS

STANDARD WIDTHS (mm)	40	55	85	115	150
Weight (gr/m)	640	900	1380	1890	2485

Standard compound: white Polyurethane

thermoplastic 92 ShA

Standard back cover: none

Standard tooth cover: nylon fabric (NFT)


Standard cords: S and Z torsion zinked steel


Standard width tolerance: +/- 1 mm

Standard thickness: 10,2 +/- 0,5 mm Standard length tolerance: -0,4/-1,2 mm/m

Standard roll length: 100 m

TOOTH PROFILE ACCORDING ISO 13050





TOOTH RESISTANCE

RPM (1/min)	0	20	40	60	80	100	200	300	400	500	750	1000	1500	2000	3000	4000	5000
F _{p spec} (N/cm)	140	137	135	133	131	128	118	111	105	101	91	84	75	62	52	40	30

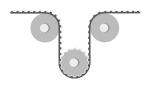
Minimum suggested number of teeth in clamp for linear movement: 12

	Belt width (mm)	40	55	85	115	150
Steel	Max Traction Load (N)	19800	30316	47365	69940	92570
	Breaking Strength (N)	79200	115200	180000	244800	324000
	Elongation at MTL (mm/m)	4	4	4	4	4
		Δν	erage values			

MEGALINEAR RPP14XHP OPEN-END

FLEXION RESISTANCE



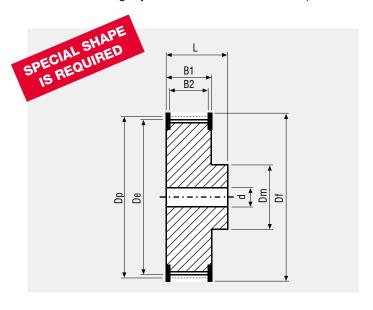


	Z _{min}	Z _{min}	Idler min dia (mm)
Standard steel cords	32	34	250

TYPICAL BELT APPLICATION

KEILRIEMEN

PULLEYS (XHP belts can't work on RPP or HTD profile standard pulleys, a special profile is required. PLS contact Megadyne staff for more information)



N° Teeth	Dp	De	N° Teeth
32	142,60	139,81	72
34	151,52	148,73	80
36	160,43	157,64	90
38	169,34	166,55	112
40	178,25	175,46	144
44	196,08	193,29	168
48	213,90	211,11	192
56	249,55	246,76	216
64	285,20	282,41	

N° Teeth	Dp	De
72	320,86	318,07
80	356,51	353,72
90	401,07	398,28
112	499,11	496,32
144	641,71	638,92
168	748,66	745,87
192	855,61	852,82
216	962,57	959,78